

SINGING HILLS PROFESSIONAL BUILDING



Welcoming A New Patient Experience

Building Features

- · 3-story Medical Office Building
- · On-site surgery center
- Free surface parking and covered parking available
- · Clinical suites ready for customized finish-outs
- Monument signage opportunities
- · Class A common area finishes
- · Covered patient drop-off

The Amenities

- · Direct access and prime visibility along Highway 281
- Close proximity to nearby mixed use development with abundant amenities
- · Only Class A building in market area

Availabilities

- 1st Floor: 4,435 SF
- · 3rd Floor: up to 13,719 SF (can be demised)



View Floor Plans

Premier Location

Discover the prime location for your new practice at Singing Hills Professional Building, strategically situated in the heart of growth along Highway 281 just north of Highway 46.

Shopping

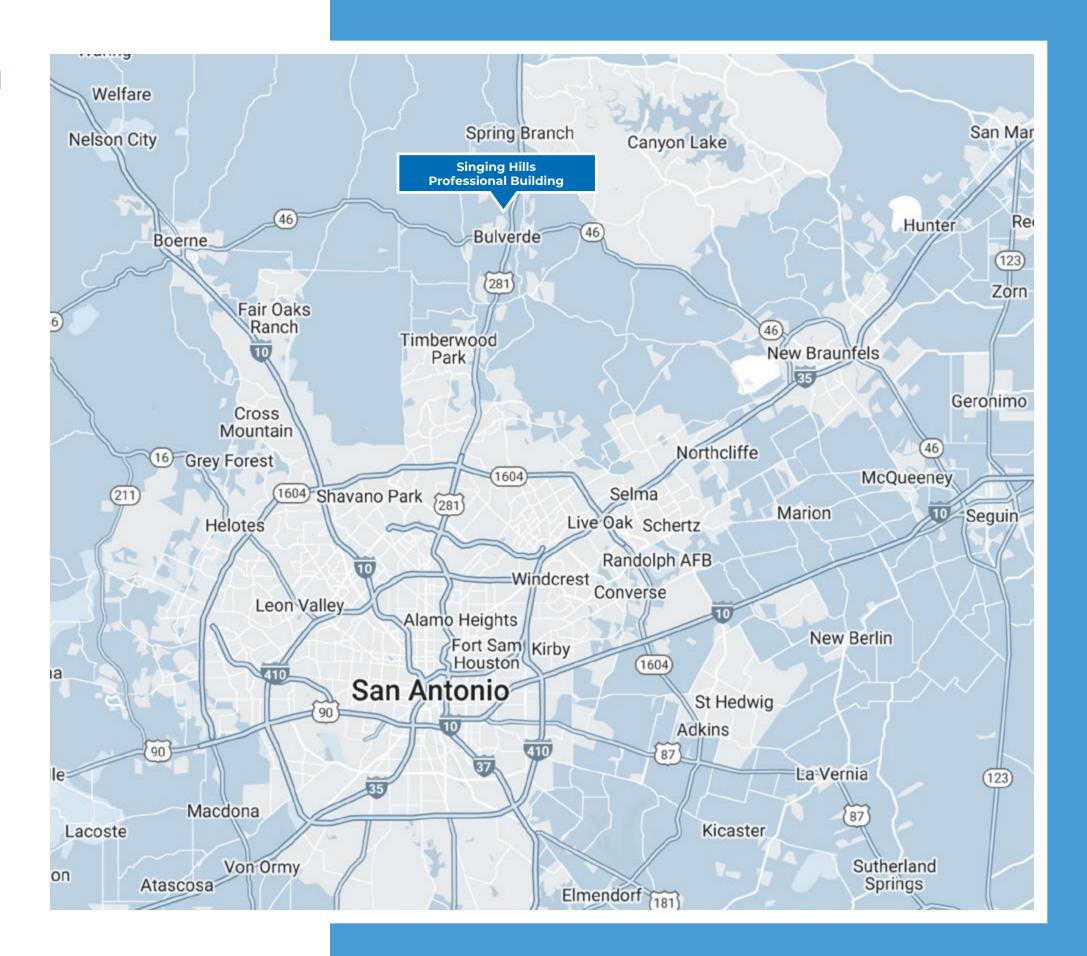
- Singing Hills Shopping Center
- · Creekside of Bulverde
- · Bulverde Retail Park

Schools

- · Smithson Valley High School
- · Spring Branch Middle School
- · Arlon Seay Elementary School
- · Bill Brown Elementary School

New Master-planned Communities

- The Preserve at Singing Hills
- · Hidden Trails



Health Care & Insurance

524 Singing Oaks, Bulverde, Texas, 78070 Ring of 5 miles

This infographic provides a set of key demographic and health care indicators. Learn more about this data

Has One Type Of Health Insurance	19.7	9.0	38.3	7.7	
Population (ACS)	22.9	10.9	46.1	20.1	%
No Health Insurance	1.3	1.3	3.9	0.0	
Population Age	19<	19-34	35-64	65+	

Population



19,286

Civilian Noninstitutionalized Population (ACS)



<u>Source</u>: This infographic contains data provided by ACS (2017-2021), Esri-U.S. BLS (2023), Esri-

© 2024 Esri

Exercise (Percent of Adults)



55.7%

Exercise at home 2+

times per week



14.2%

Exercise at club 2+

times per week

Health Care Expenditure



\$7,765

Annual Health Insurance Expenditures



\$3,775

Medical Care

Annual **Health Care (Consumer Spending)** Expenditure Blue Cross/Blue Shield \$2,142.6 Medicare Payments \$1,471.9 Physician Services \$460.5 **Dental Services** \$725.6 **Eyecare Services** \$137.2 Lab Tests/X-rays \$122.1 Hospital Room & Hospital Service \$395.7 Convalescent/Nursing Home Care \$54.5



Medicare:

Population 65+

1,413 Medicare Only

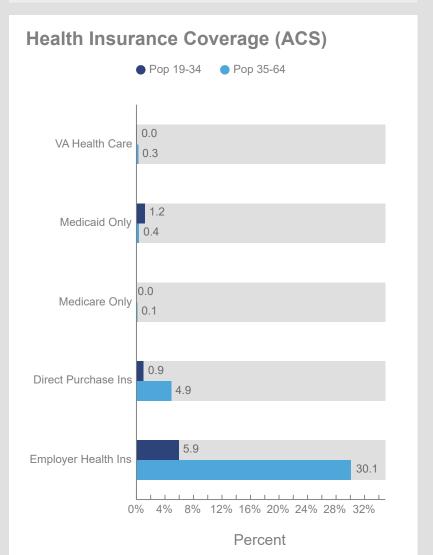
635

Direct-Purch & Medicare

848

Employer & Medicare

Medicare & Medicaid



Bulverde Timberwood Park

POPULATION TRENDS AND KEY INDICATORS

524 Singing Oaks, Bulverde, Texas, 78070 2 Ring of 5 miles

47.3 \$131,209 \$450,454 108 63 25,061 9,059 2.76 246 Households Median Median Wealth Population Avg Size Median Housing Diversity Affordability Household Age Household Income Home Value Index Index

MORTGAGE INDICATORS



Avg Spent on Mortgage & Basics

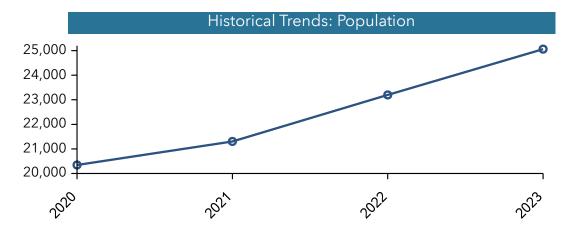
17.0%

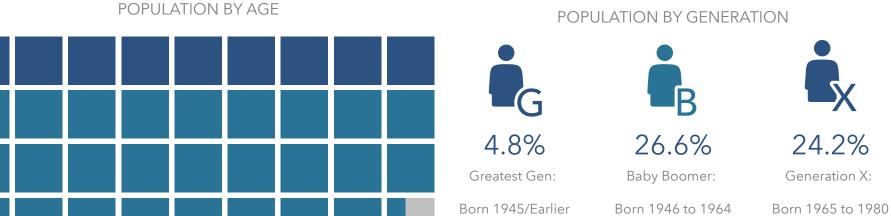
Millennial:

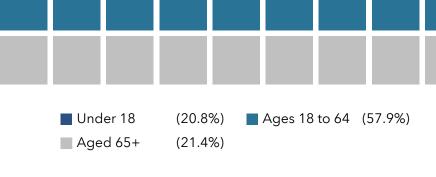
Born 1981 to 1998



20.6% Percent of Income for Mortgage







<u>Source</u>: This infographic contains data provided by Esri (2023, 2028), Esri-U.S. BLS (2023), ACS (2017-2021).



21.4%

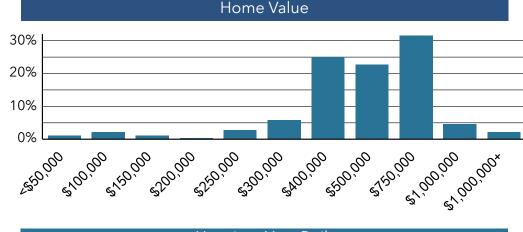
Generation Z: Born 1999 to 2016

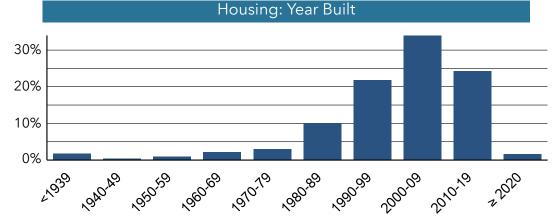


24.2% Generation X:



6.0% Alpha: Born 2017 to Present





esri of WHERE

SINGING HILLS PROFESSIONAL BUILDING

LEASING INFORMATION

Chad Gunter

210.253.2929

Chad.Gunter@transwestern.com

Chris Thompson

210.200.8644

Chris.Thompson@transwestern.com



he information provided herein was obtained from sources believed reliable; however, Transwestern makes no guarantees, warranties r representations as to the completeness or accuracy thereof. The presentation of this property is submitted subject to errors, missions, change of price or conditions, prior sale or lease, or withdrawal without notice. Copyright © 2024 Transwestern.